

Report: HB3 CCMR & Early Childhood Improvement Goals

June 21, 2023 Division of Curriculum & Instruction



- Jubilee Academies Goals
 - Board Outcome Goal 1 EC Literacy
 - Board Outcome Goal 2 EC Math
 - Board Outcome Goal 3 CCMR

 Early Childhood and College, Career, and Military Readiness (CCMR) Plans



HB 3 requires school boards to adopt detailed plans developed by their management teams that achieve goals in two key areas:

- 1. Early childhood literacy and mathematics (EC-LM) proficiency
- 2. College, career, and military readiness (CCMR)

Texas Education Code (TEC), Sections 11.185 and 11.186

What is the connection between 3rd grade and CCMR?

- Up to third grade, children are learning to read. Starting in fourth grade, they are reading to learn.
- If children don't have good reading skills by this time, it directly impacts their ability to learn properly and succeed in school.
- A student not reading at his or her grade level by the end of the third grade is four times less likely to graduate high school on time–six times less likely for students from low-income families.
- Our ability to compete in a global economy is severely compromised if we don't improve these literacy rates.



Jubilee Lake View

HB3 - TEA 60x30

- Sixty percent of all students meeting the state's "Meets" standard at third-grade reading.
- Sixty percent of all high school seniors graduating without the need for remediation and achieving
 - 1. an industry-accepted certificate aligned with a living wage job; or
- 2. enrolling in post-secondary education' or
- 3. enrolling in the military



Jubilee Highland Park

Academic Achievement Process

Collect Data



Teachers collect data on what each student knows and can do.

Analyze Data




Teachers analyze the data on student strengths and opportunities for growth to inform instruction.

Adjust Instruction



Teachers change their instruction based on their analysis in order to meet the needs of all students.



Jubilee San Antonio

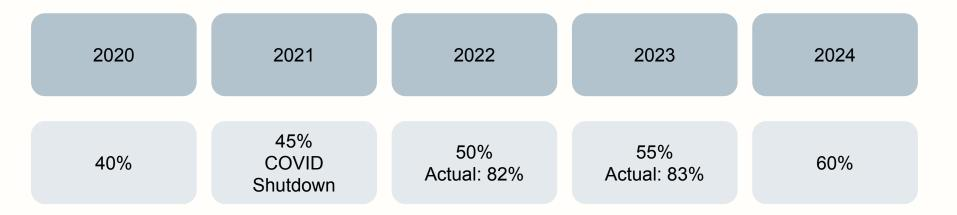
Board Outcome Goal 1: Early Childhood Literacy

The percent of 3rd grade students that score meets grade level or above on STAAR Reading will increase from 59% to 74% by June 2024.



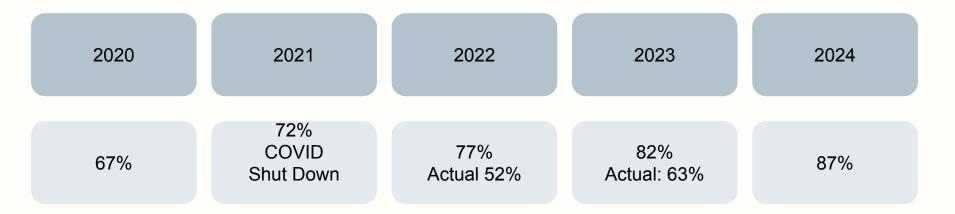
Early Childhood Literacy: Progress Measure 1.1

The percent of Pre K students that score on grade level or above in Reading will increase from 40% to 60% by June 2024.



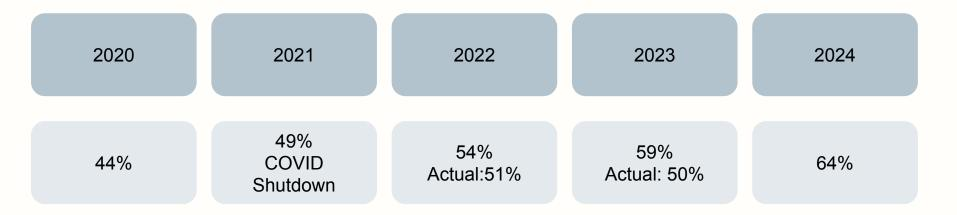
Early Childhood Literacy: Progress Measure 1.2

The percent of K students that score on grade level or above in Reading will increase from 67% to 87% by June 2024.



Early Childhood Literacy: Progress Measure 1.3

The percent of 1st through 3rd grade students that score on grade level or above in Reading will increase from 44% to 64% by June 2024.



2023: Comparison BOY & EOY

Account District Contract District Contract District Contract Contract Contract District Contract Cont		ichmark 🗢 📕 At Benchmark		Current a	s of 05/03/2023
Grade K	, Reference Data (Compare these results against	a wider population)			
Jubilee Academies (TX)	22-23 BOY 246(43%)	106(19%)	101(18%)	113(20%)	566
(,	22-23 MOY 201(37%)	96(18%)	139(25%)	112(20%)	548
	22-23 EOY 128(24%) 71(13	3%) 162(30%)		181(33%)	542
Srade 1	Reference Data (Compare these results against	a wider population)			
Jubilee Academies	Reference Data (Compare these results against	a wider population) 101(18%)	137(24%)	72(13%)	561
	22-23 BOY			72(13%) 62(11%)	561 565
Jubilee Academies	22-23 BOY 251(45%)	101(18%)			
Jubilee Academies	22-23 BOY 251(45%) 22-23 MOY 287(51%) 22-23 EOY	101(18%) 90(16%) 102(18%)	126(22%)	62(11%)	565
Jubilee Academies (TX)	22-23 BOY 251(45%) 22-23 MOY 287(51%) 22-23 EOY 184(33%)	101(18%) 90(16%) 102(18%)	126(22%)	62(11%)	565

HB 3: 2023 Findings

Areas of Strength	Areas of Growth
Pre-Kindergarten data has immensely improved over the past years. It grew from a 40% in 2020 to an 83% in 2023 in RLA.	Our data indicates that our targeted grade levels for the district continue to be 2nd grade and 3rd grade.
Kindergarten data has also increased even after the COVID Shutdown with a 11 point increase from 2022 to 2023.	We continue to have 37% of students in 2nd grade in tier III.

HB 3: Action Plan

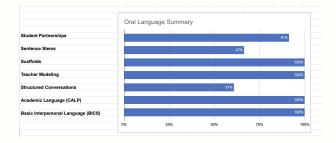
Utilize high quality instructional materials-Amplify	Provide access to print & digital materials using the curriculum -embedded lessons and assessments
Refine lesson internalization (TIL)	Develop a common protocol to refine lesson internalization and rehearsal to assure the effective execution of the lesson.
Conduct PLCs and weekly data meetings (TIL)	Create a structured approach to regularly assess student work and develop reteach plans
Integrate Writing	Refine pacing guides to emphasize writing practice in short/extended constructed responses as well as opportunities to write across the content areas.
Prioritize interventions	Schedule intervention time in the master schedule and provide high quality tier 2 instructional materials
Implement Destiny Habits	Embed academic habits/strategies in the curriculum to empower students to excel and master learning.
Participate in the Reading Academies	Enroll all teachers in kindergarten-third grade and elementary admin

HB3: Reading Academies



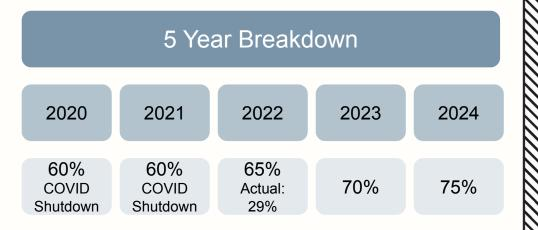


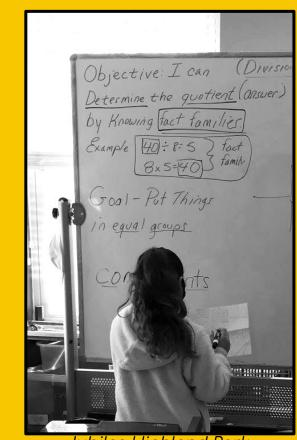
	RGV O	al Language			
Student Partnerships					94%
Sentence Stems					100%
Scaffolds					94%
eacher Modeling					94%
tructured Conversation				883	6
cademic Language (CALP)					94%
Basic Interpersonal Language (BICS)					94%
	0%	25%	50%	75%	100%



Board Outcome Goal 2: Early Childhood Math

The percent of 3rd grade students that score meets grade level or above on STAAR Math will increase from 60% to 75% by June 2024.

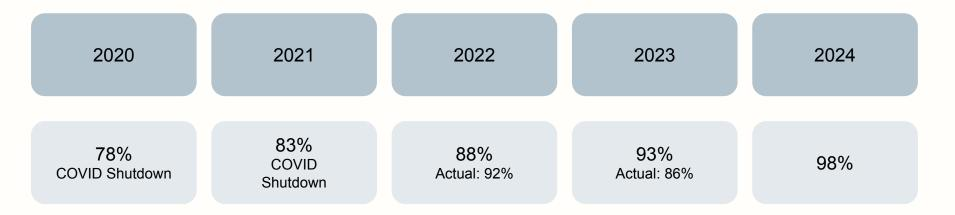




Jubilee Highland Park

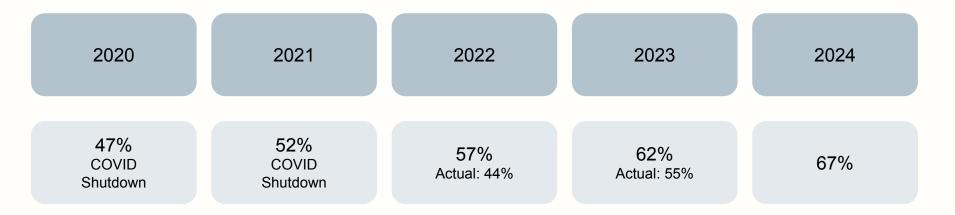
Early Childhood Math: Progress Measure 2.1

The percent of Pre K students that score on grade level or above in math will increase from 78% to 98% by June 2024.



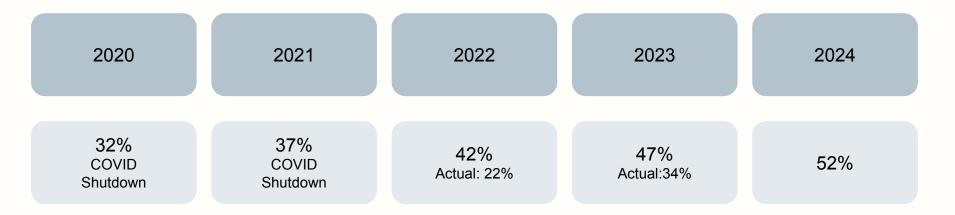
Early Childhood Math: Progress Measure 2.2

The percent of K students that score on grade level or above in math will increase from 47% to 67% by June 2024.



Early Childhood Math: Progress Measure 2.3

The percent of 1st through 3rd grade students that score on grade level or above in math will increase from 32% to 52% by June 2024.



2023: Comparison BOY & EOY



HB 3: 2023 Findings

Areas of Strength	Areas of Growth
Pre K scores have been consistently high in the past 3 years indicating the programs used are sustainable.	2nd and 3rd grade are priority grade levels
Kinder has shown consistent increases in the last 3 years	2nd grade continues to show the least growth on mCLASS Math

HB 3: Action Plan

Utilize high quality instructional materials-Eureka	Provide access to print & digital materials using the curriculum -embedded lessons and assessments
Refine lesson internalization (TIL)	Develop a common protocol to refine lesson internalization and rehearsal to assure the effective execution of the lesson.
Conduct PLCs and weekly data meetings (TIL)	Create a structured approach to regularly assess student work and develop reteach plans
Prioritize interventions	Schedule intervention time in the master schedule and provide high quality tier 2 instructional materials
Secured Blended Learning Grant	Zearn/Amplify/ mCLASS Interventions(digital/teacher kit)/ Math Stations /Mathia Math Lab
Implement Destiny Habits	Embed academic habits/strategies in the curriculum to empower students to excel and master learning.

Grant Opportunities: To increase student outcomes

<u>Texas COVID Learning Acceleration Supports (T-CLAS) / COVID Recovery Instructional Materials Support Initiative</u> (<u>CRIMSI</u>)

 Instructional Coaches (Decision 2. C), high quality instructional materials Tier 1/Tier 2 Decision (2 & 3), tutoring (Decision 6)

Resilient Schools Support Program

• Comprehensive needs assessment and strategic planning: Data Use/Fluency, High Quality Instruction, Hiring & Development (RSSP: Cycle Review YR 2

Strong Foundations Planning


• Development of a Literacy Reading Framework with the input of a diverse group of stakeholders specifically teacher leaders from across the district. <u>Strong Foundations Project</u>

Strong Foundations Implementation/CRIMSI

• Secure k-5 high quality instructional materials in literacy as well as access to asynchronous trainings and participation in community of practices

Blended Learning

• Secure supplemental instruction materials (digital) to increase outcomes in math-Zearn & Mathia



Jubilee Wells Branch

Board Outcome Goal 3: College, Career, and Military Readiness

The percentage of graduates that meet the criteria for CCMR will increase from 58% to 73% by August 2024.

2020	2021	2022	2023	2024
58%	58%	63%	68%	73%

Student Achievement - Domain I Accountability



*))

College Ready

- Meet criteria of 3 on AP or 4 on IB examinations
- Meet Texas Success Initiative (TSI) criteria (SAT/ACT/TSIA College Prep course) in reading and mathematics
- Complete a course for Dual Credit (9 hours or more in any subject or 3 hours or more in ELAR/mathematics)
- Earn an Associate's Degree
- Complete an OnRamps course in any subject and earn college credit (courses through UT)

Military Ready

- Passing ASVAB Scores
- Enlist in the United States Armed Forces



Career Ready

- Earn an Industry-Based Certification
- Earn a Level I or Level II certificate
- Graduate with completed IEP and workforce readiness (Graduation Codes 04, 05, 54, or 55)
- Graduate under an advanced degree plan and be identified as a current Special Education student

Defining Criteria for Board Outcome Goal 3

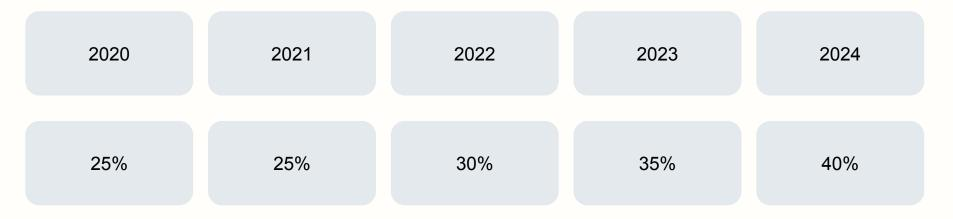
The CCMR <u>bonus</u> uses a more rigorous standard for CCMR than the academic accountability system:

College:

- Passing score on Texas Success Initiative (TSI) score or SAT or ACT in reading and mathematics and
- Earned an associate degree prior to graduation *or* enrolled in college by the fall immediately after high school graduation
- □ Career:
 - Passing score on TSI or SAT or ACT in reading and mathematics and
 - Received an industry-based certification or Level I / Level II certificate through our dual credit program: Institution of Higher Education (IHE) partners
- Military:
 - Armed Services Vocational Aptitude Battery (ASVAB) passing score <u>and</u>
 - Enlisted in U.S. Armed Forces after graduation

CCMR: Progress Measure 3.1

The percent of CCMR students that meet the threshold for CCMR Outcomes Bonus for **college readiness** will increase from 25% to 40% by August 2024.



2022 Actual 46%

CCMR: Progress Measure 3.2

The percent of CCMR students that meet the threshold for CCMR Outcomes Bonus for <u>career readiness</u> will increase from 0% to 20% by August 2024.

2020	2021	2022	2023	2024
0%	0%	5%	10%	15%

CCMR: Progress Measure 3.3

The percent of CCMR students that meet the threshold for CCMR Outcomes Bonus for military readiness will increase from 4% to 10% by August 2024.

2020	2021	2022	2023	2024
4%	5%	6%	8%	10%

2022 (Class of 2021) Actual 3.1 results

College Ready

Texas Success Initiative (TSI) Criteria		
Met TSI criteria in both ELA/Reading and Mathematics	45	31%
TSI Criteria - ELA/Reading		
Met TSI criteria for at least one indicator in ELA/Reading	79	54%
Met TSI assessment criteria	63	43%
Met ACT criteria	1	1%
Met SAT criteria	28	19%
Earned credit for a college prep course	16	11%
TSI Criteria - Mathematics		
Met TSI criteria for at least one indicator in Mathematics	51	35%
Met TSI assessment criteria	46	32%
Met ACT criteria	1	1%
Met SAT criteria	14	10%
Earned credit for a college prep course	7	5%

Associate Degree		
Earning an associate degree by August 31 immediately following high school graduation	0	0%
OnRamps Dual Enrollment Course		
Completed an OnRamps course and qualified for at least 3 hours of university or college credit in any subject	-	-

Earned credit for a college prep course	7	5%
AP/IB Examination		
Met criterion score on an AP/IB exam in any subject	22	15%
Dual Course Credits		
Earned credit for at least 3 hours in ELA or Mathematics or 9 hours in any subject	38	26%

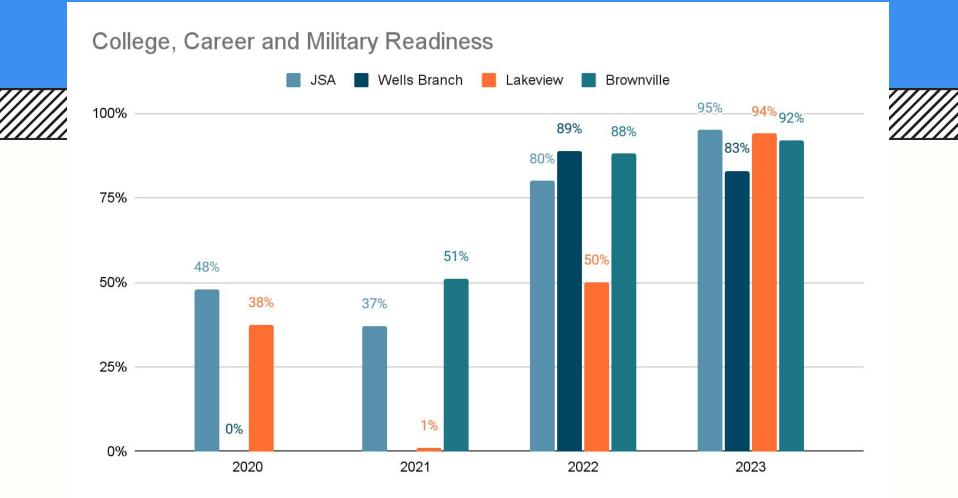
2022 (Class of 2021) Actual 3.1 results

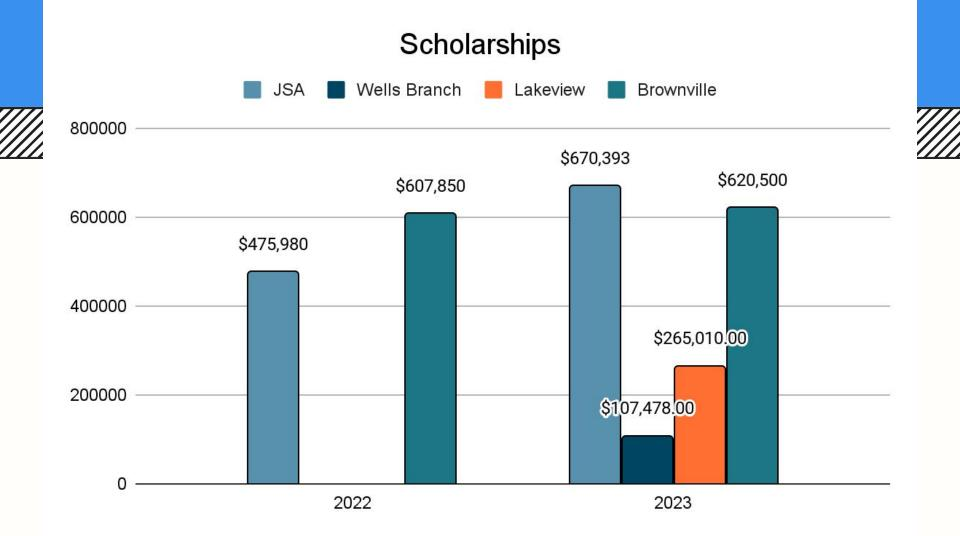
Military Ready

· · · · · · · · · · · · · · · · · · ·		
U.S. Armed Forces*		
Enlisted in the U.S. Armed Forces	N/A	N/A

Career Ready

In any subject				
Industry-Based Certifications				
Earned an industry-based certification from approved list	1	1%		
Level I or Level II Certificate				
Earned a level I or level II certificate in any workforce education area	1	1%		
Graduate with Completed IEP and Workforce Readiness				
Received graduation type code of 04, 05, 54, or 55	0	0%		
Special Ed with Advanced Diploma Plan				
Received special education services and earned an advanced diploma plan	13	9%		





HB 3: 2023 Findings

Areas of Strength	Areas of Growth
Multiple Ways for students to become College Ready and earn CCMR academically: TSI, SAT school day, Dual Credit, AP, On-Ramps, Associate's Degree.	CTE Certifications
	Programs for SE to graduate CCMR
Certified Counselors, Gear Up, At-Risk Coordinators, Masterscheduling Support and Enrichment Courses.	Military Enlistments

HB 3: Action Plan

Continue to add college preparatory courses to campuses	All campuses will have either AP/Dual/ or onRamps courses. Courses can now begin at the 9th grade.
Continue to utilize masterschedule to build enrichment and accelleration courses	Senior Seminar and College Transition courses will be used to increase student success and scholarship amounts.
Increased focus on CTE certifications and alignment	Increase the number of students completing pathways. Training and alignment with counselors to ensure students are in a pathway and complete it.
Increased focus on SE graduates and advanced diplomas	Increased training and collaboration between counselors and SE monitors to ensure students are in the LRE (Least restrictive Environment) and earning the highest diploma possible.
Increased focus on Military	Include recruitment and military interaction with our CCMR strategic plan.

School Board Monitoring Calendar

Month

August

September

October

November

December

January

February

March

April

May

June

July

Goal/ Progress Measure

Goal 3: Progress Measure 3.1 Goal 1: Progress Measure 1.1, Goal 2: Progress Measure 2.1 Goal 1: Progress Measure 1.2 Goal 2: Progress Measure 2.2 Goal 3: Progress Measure 3.2 Goal 1: Progress Measure 1.1 & 1.2 Goal 3: Progress Measure 3.3 Goal 2: Progress Measure 2.1 & 2.2 Goal 1: Progress Measure 1.1 & 1.2

Goal 2: Progress Measure 2.1 & 2.2, Goal 3: Progress Measure 3.3



Jubilee Academies